

# QBM 220-240 LS/PD CI

QBM 220-240 LS/PD CI | Qualified Bluetooth mesh daylight and presence sensor (Office)



#### Product family features

- Presence detection via passive IR element
- Detection height up to 4 meter
- Qualified Bluetooth mesh enabled by Silvair
- Works with OSRAM Hubsense
- Suitable for up to 8 DALI-2 LED drivers (Part 207) in broadcast mode

#### Product family benefits

- Ambient light dependent control and presence detection
- Shutter included to optimize sensor detection
- Simplified mounting for flush device boxes
- Large motion detection range

#### Areas of application

- Open offices
- Individual offices
- Conference rooms
- Classrooms
- Storage and break areas
- Stairways
- Sanitary areas



😵 Bluetooth

April 6, 2024, 05:36:46

QBM 220-240 LS/PD CI

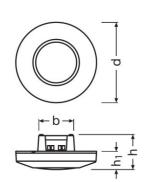
### Technical data

### **Electrical data**

Nominal voltage 220240 V		
Mains frequency	5060 Hz	
Radio frequency	2.4 GHz	
Maximum TX power	+4 dBm <sup>1)</sup>	
Wireless protocol Qualified Bluetooth mesh enabled by Silvair		
Wireless range	10 m line of sight	
Guaranteed supply current (DALI)	16 mA	
Maximum supply current (DALI)	250 mA	
stem wattage 1.00 W		
Standby power	< 0.5 W	
Average input current	14 mA	

<sup>1)</sup> 2.512 mW

## **Dimensions & weight**



Diameter	105.0 mm	
Mounting hole spacing, diagonal	6880 mm	
Height	45.0 mm	
Product weight	182.58 g	
Cable cross-section, input side	1.02.5 mm <sup>2</sup>	
Wire preparation length, input side	68 mm	
Wire preparation length, output side	68 mm	
Cable cross-section, output side	1.02.5 mm <sup>2</sup>	
Length	110.0 mm	

### **Colors & materials**

## Temperatures & operating conditions

Ambient temperature range	0+50 °C
Permitted rel. humidity during operation	090 %
Temperature range at storage	-2070 °C
Permitted relative humidity at storage	090 %
Maximum temperature at tc test point	75 °C

## Lifespan

|--|

<sup>1)</sup> At T<sub>c</sub> max

## Capabilities

Control interface qualified Bluetooth mesh		
Number of control outputs	1 1)	
Number of connected drivers	8	
Type of sensor	Daylight / PIR	
Operating range, light sensor	101500 lx	
Detection angle (Light sensor)	+/- 30°	
Detection angle (PIR)	+/- 55°	
Maximum installation height	4 m	
Dimmable	Yes	
Compatibility	Works with OSRAM HubSense	
Status Indicator	Blue: Network status <sup>2)</sup>	
Control output	DALI-2	
Detection angle	90 °	
Reset	Manual	
Dimming interface	DALI-2	
Type of installation	On-top ceiling mounting	
Number of supported push buttons	4	

1) DALI-2 LED Driver (Part-207), broadcast

 $^{\rm 2)}$  see additional product information

## **Certificates & standards**

Approval marks – approval	CE / ioXT / PSA
Standards	Acc. to EN 55015 / Acc. to EN 61347-2-11 / Acc. to EN 61547 / Acc. to EN 62479 / Acc. to ETSI EN 300 328 / Acc. to ETSI EN 301 489-17 / Acc. to ETSI EN 301 489 - 1 / Acc. to EN 61347-2-1 / IEC 62386-101 / IEC 62386-103 / EN 62493
Type of protection	IP20

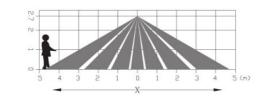
## Logistical data

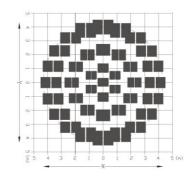
### **Environmental information**

Information according Art. 33 of EU Regulation (EC) 1907/2006 (REACh)				
Date of Declaration 30-06-2023				
Primary Article Identifier	4062172161145			
Candidate List Substance 1	Lead			
CAS No. of substance 1	7439-92-1			
Safe Use Instruction	The identification of the Candidate List substance is sufficient to allow safe use of the article.			
Declaration No. in SCIP database	65741eb3-482b-4631-ab84-d43ec72c9b9c			

#### Equipment / Accessories

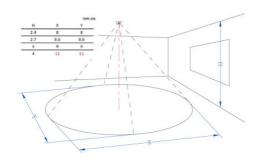
- Surface and recessed ceiling integration via QBM 220-240 LS/PD CM KIT

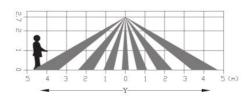




Detection patter X direction QBM 220240 LSPD

Detection pattern height QBM 220240 LSPD





Detection area vs height QBM 220240 LSPD CI

Detection pattern Y direction QBM 220 240 LSPD CI

#### Additional product information

- This device is not allowed to be connected with other DALI Bus power supplies on the same line.
- The maximal total wire length to all connected push buttons must not exceed 10 m.
- By integrating the device into a casing the wireless range could be affected, in particular by metal surfaces. Therefore, the wireless range needs to be verified after integration.
- The device could be reset to factory default by pressing the reset button for longer than 10 sec.
- If the device is not connected to a network, it will take approximately 30 seconds for it to appear as an available device after it is powered on.
- The status LED of the device indicates the following network status. Fast blinking: Not connected to a network. Slow blinking: Connected to a network.
- The device has passed successfully the SILVAIR Testing process.
- The device can be put into operation using the OSRAM HubSense Commissioning Tool (https://platform.hubsense.eu), subject to prior acceptance of the Terms of Use and the Privacy Policy.
- OSRAM may terminate or suspend the use of the HubSense Commissioning Tool at any time and for any or no reason in its sole discretion, even if access and use is continued to be allowed to others.
- The device complies with Bluetooth mesh Standard v1.0. It can also be used in 3rd party Bluetooth mesh network, that complies with this standard and that supports the mesh models of this device, and with certain 3rd party commissioning tools, that support the mesh models of this device. In order to ensure correct interoperability a verification with the 3rd party network components and the 3rd party commissioning tool is necessary in advance. Please contact OSRAM (support@hubsense.eu) to receive the actual list of supported models for this device.
- OSRAM shall have no liability for any 3rd party commissioning tool and does not make any representations, express or implied, about the availability and/or performance of such commissioning tool.
- OSRAM shall have no liability for and does not make any representations, express or implied, about the connectivity of OSRAM QBM products with any other products, that have passed the SILVAIR Testing process.

#### Download Data

	File
7	User instruction QBM 220-240
₹	Declarations of conformity QBM 220 240 LS PD HB CI CE 4256868 03 160823



#### Declarations of conformity QBM 220 240 LS PD HB CI UK DoC 4283210 01 180923

#### Logistical Data

Product code	Product description	Packaging unit (Pieces/Unit)	Dimensions (length x width x height)	Volume	Gross weight
4062172161145	QBM 220-240 LS/PD CI	Shipping carton box 24	525 mm x 390 mm x 215 mm	44.02 dm³	6594.00 g

The mentioned product code describes the smallest quantity unit which can be ordered. One shipping unit can contain one or more single products. When placing an order, for the quantity please enter single or multiples of a shipping unit.

#### Disclaimer

Subject to change without notice. Errors and omission excepted. Always make sure to use the most recent release.